

# **COMMERCIAL STEP LIGHT SL-30 12 VOLT SERIES**



## **SPECIFICATIONS**

#### **CONSTRUCTION:**

FACE PLATE: Cast aluminum or brass

BACK BOX: Aluminum models- Cast aluminum powder coated high reflective white Brass models- Unfinished cast brass

LENS: High impact white acrylic

LENS -MR16 MODELS: Linear spread glass lens GASKET: Black neosponge closed cell; .190" thickness

LAMP SUPPLIED: 18w S8 #1141; 1200 hours average rating (25w max.)

LAMP SUPPLIED MR16 MODELS: 20 watt MR16 FL(BAB); 5000 hours rating (35w max.)

LAMP OPTIONS: We recommend 10,000 hours average rating Xenon (-X) or Halogen (-H) or

3w 50,000 hours average rating OMNI-3 LED (-LED3)

LAMP OPTIONS MR16 MODELS: We recommend ARROW 4w LED (-LED) or 6w LED

(-LED6W); 50,000 hour or ARROW SAVER 4w LED (-LAS); 40,000 hour

SOCKET: Single contact bayonet, brass nickel plated lamp socket screw shell (Ba15s) with

200°C silicone lead wires

SOCKET MR16 MODELS: High temp ceramic GU5.3 bi-pin with 250°C silicone lead wires

WIRING: Black 3 foot 18/2 zip cord (12v only)

For 25 foot 16/2 fixture lead wire add -25F to catalog number.

CONNECTION: FA-05 Quick Connector (not supplied) from fixture to main cable

(12/2, 10/2 or 8/2 only)

FINISH: Aluminum - Black texture polyester powder coat. Optional finishes available

Brass - Unfinished. Optional finishes available

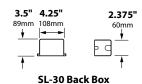
NOTE: 1/2" end holes for feed through available. Specify at time of order.





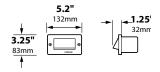


| ORDERING INFORMATION |                                   |                  |             |  |  |  |  |  |  |  |  |
|----------------------|-----------------------------------|------------------|-------------|--|--|--|--|--|--|--|--|
| CATALOG NO.          | DESCRIPTION                       | LAMP             | SHIP WEIGHT |  |  |  |  |  |  |  |  |
| SL-30-BLT            | Cast Aluminum 1 Louver Step Light | 18w S8 #1141     | 2.0 lbs.    |  |  |  |  |  |  |  |  |
| SL-30-BRS            | Cast Brass 1 Louver Step Light    | 18w S8 #1141     | 4.0 lbs.    |  |  |  |  |  |  |  |  |
| SL-30-MR16-BLT       | Cast Aluminum1 Louver Step Light  | 20w MR16 FL(BAB) | 2.0 lbs.    |  |  |  |  |  |  |  |  |
| SL-30-MR16-BRS       | Cast Brass 1 Louver Step Light    | 20w MR16 FL(BAB) | 4.0 lbs.    |  |  |  |  |  |  |  |  |



1/2" to 3/4" conduit fitting back holes and end holes available for feed through

| FACE PLATE ONLY |   |
|-----------------|---|
| CATALOG NO.     | DESCRIPTION   |
| FA-140-BLT      | 12v Cast Aluminum 1 Louver Face Plate, White Acrylic Lens |
| FA-140-BRS      | 12v Cast Brass 1 Louver Face Plate, White Acrylic Lens    |
| FA-140-MR16-BLT | 12v Cast Aluminum Lensed Face Plate, Linear Spread Glass  |
| FA-140-MR16-BRS | 12v Cast Brass Lensed Face Plate, Linear Spread Glass     |



SL-30: Mounting Holes on all models 4-1/2" on center

IP66 ( F (II)

| CATALOG NO.    | DESCRIPTION                                 | LAMP                    |
|----------------|---|-------------------------|
| FA-65          | Cast Aluminum back box with lamp and socket | 2x 18w S8 #1141         |
| FA-65-H        | Cast Aluminum back box with lamp and socket | 2x 20w halogen SC       |
| FA-65-X        | Cast Aluminum back box with lamp and socket | 2x 20w xenon SC         |
| FA-65-MR16     | Cast Aluminum back box with lamp and socket | 20w MR16 FL(BAB)        |
| FA-65-NL       | Cast Aluminum back box with socket          | None, 2 x Ba15s sockets |
| FA-65-BRS      | Cast Brass back box with lamp and socket    | 2x 18w S8 #1141         |
| FA-65-H-BRS    | Cast Brass back box with lamp and socket    | 2x 20w halogen SC       |
| FA-65-X-BRS    | Cast Brass back box with lamp and socket    | 2x 20w xenon SC         |
| FA-65-MR16-BRS | Cast Brass back box with lamp and socket    | 20w MR16 FL(BAB)        |
| FA-65-NL-BRS   | Cast Brass back box with socket             | None, 2 x Ba15s sockets |

|  | 55  | Intertek |
|--|---|----------|
| JOB INFORMATION  |   |          |
| Туре:  | Date:   |          |
| Job Name:  |   |          |
| Cat. No.:  |   |          |
| Lamp(s):   |   |          |
| Specifier:   |   |          |
| Contractor:  |   |          |
| Notes:   |   |          |
| FOCUS INDUSTRIES INC.<br>25301 COMMERCENTRE DRIVE<br>LAKE FOREST, CA 92630 | www.focusin<br>sales@focusin<br>(949) 830-1350 • FAX (9 |          |

|   | (Standard)             | Antique<br>Verde | Bronze<br>Texture | Camel | White<br>Texture | Hunter<br>Texture | Rust | Weathered<br>Iron | Weathered<br>Brown | Stucco | Rubbed<br>Verde | Chrome<br>Powder | Acid<br>Rust | Acid<br>Verde | Black Acid<br>Treatment |
|---|------------------------|------------------|-------------------|-------|------------------|-------------------|------|-------------------|--------------------|--------|-----------------|------------------|--------------|---------------|-------------------------|
| Ī | -BLT                   | -ATV             | -BRT              | -CAM  | -WTX             | -НТХ              | -RST | -WIR              | -WBR               | -STU   | -RBV            | -CPR             | -BAR/CAR     | -BAV/CAV      | -BAT                    |
| l | SL3012VGitShoot 100015 |                  |                   |       |                  |                   |      |                   |                    |        |                 | V                |              |               |                         |

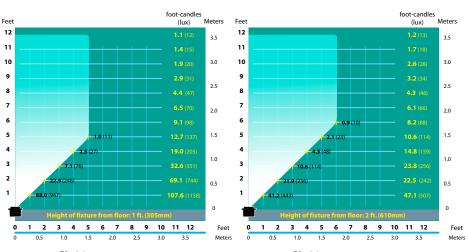
SL-3012V Cut Sheet 100915 BRASS & COPPER ONLY



# COMMERCIAL STEP LIGHT SL-30 12 VOLT SERIES



## LIGHTING DISTRIBUTIONS AND PHOTOMETRICS



SL-30 Half Spread Photometrics SL-30 Half Spread Photometrics

| Black Textur<br>(Standard) |      | Bronze<br>Texture | Camel | White<br>Texture | Hunter<br>Texture | Rust | Weathered<br>Iron | Weathered<br>Brown | Stucco | Rubbed<br>Verde | Chrome<br>Powder | Acid<br>Rust | Acid<br>Verde | Black Acid<br>Treatment |
|----------------------------|------|-------------------|-------|------------------|-------------------|------|-------------------|--------------------|--------|-----------------|------------------|--------------|---------------|-------------------------|
| -BLT                       | -ATV | -BRT              | -САМ  | -WTX             | -НТХ              | -RST | -WIR              | -WBR               | -STU   | -RBV            | -CPR             | -BAR/CAR     | -BAV/CAV      | -BAT                    |
| SL-3012V Cut Sheet 100915  |      |                   |       |                  |                   |      |                   |                    |        |                 | Υ                |              |               |                         |